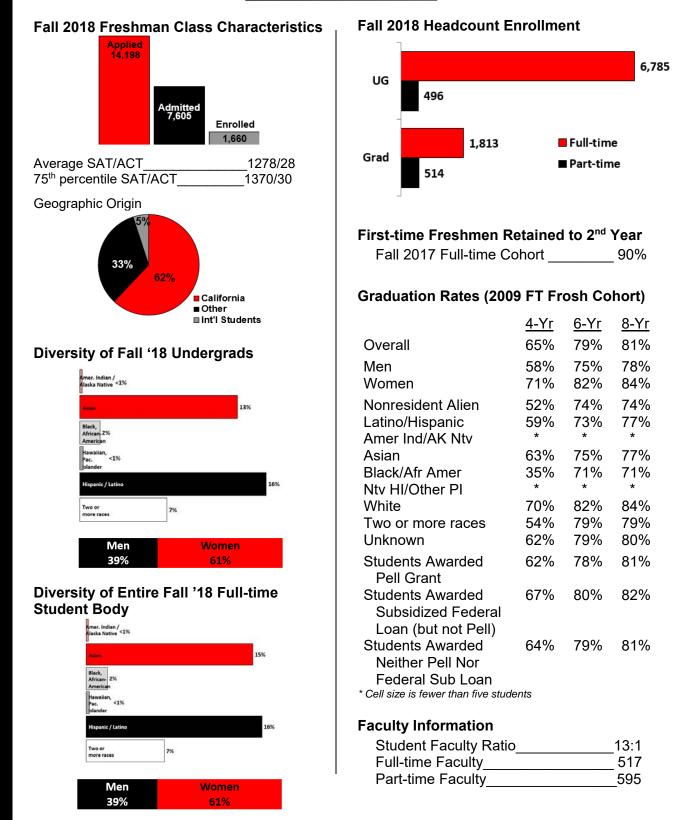
Chapman University Orange, California 92866

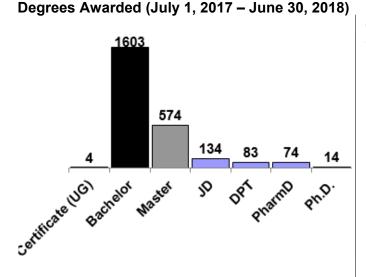


University Profile



One University Drive • 714-997-6815 • www.chapman.edu

Recent Graduates



Degrees in Key Areas (2017-18)

Business Administration (BS)	366
Communication Studies (BA)	74
English (BA, MA)	38
Film Production (BFA, MFA)	113
Law (JD, LLM)	147
Physical Therapy (DPT)	83
Psychology (BA, MA)	119

Characteristics of Degree Recipients

	<u>UG</u>	<u>Master</u>	<u>Doctoral</u>
Men	39%	34%	45%
Women	61%	66%	55%
Unknown	0%	0%	0%
Nonresident Alien	4%	22%	2%
Hispanic/Latino	15%	17%	13%
Amer Ind/AK Ntv	0%	<1%	0%
Asian	10%	10%	26%
Black/Afr Amer	1%	2%	2%
Ntv HI/Other PI	<1%	<1%	0%
White	60%	41%	44%
Two or more races	7%	3%	4%
Unknown	3%	5%	9%

% of 2016-17 UG degree recipients found enrolled at a 4-year institution within one year of graduation:

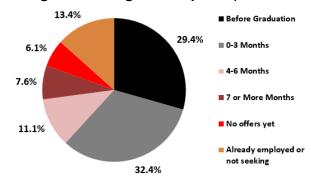
13.2%

Sampling of Institutions at Which They Were Found to be Enrolled:

California Institute of the Arts Georgetown University Harvard University Keck Graduate Institute Loyola Law School New England Conservatory New York University Pepperdine University Temple University Tufts University UC Berkeley UC Irvine UC San Francisco University of Southern California Yale University

Source: National Student Clearinghouse

Time Elapsed From Graduation to Acceptance of Full-time Employment (2016-17 Undergraduate Degree Recipients)

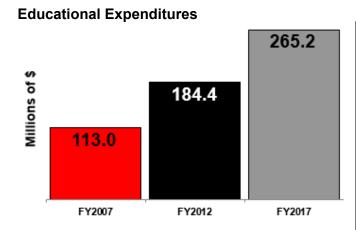


Sampling of Employers:

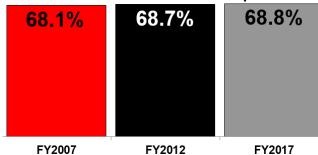
Amazon Anivive Lifesciences Appen Global CBS Studio Center Deloite & Touche LLP Disney Parks and Resorts Goldman Sachs Los Angeles Chargers Mayo Clinic Swift Engineering Tesla Twentieth Century Fox

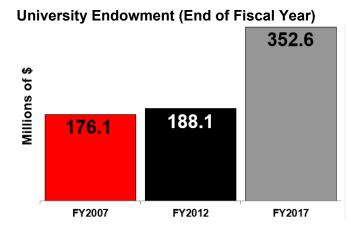
Source: 2016-17 Alumni Survey

Financial Information

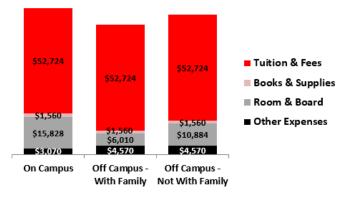


Instruction and Academic Support Expenses as Percent of Total Educational Expenses





Estimated Costs of Attendance (2018-19 Undergraduates)



Fall 2017 Full-Time First-Time Freshmen Awarded Financial Aid by Type:

Any Grant	84%
Federal Grants	19%
Pell Grants	19%
Other Fed Grants	4%
State/Local Grants	14%
Institutional Grants	84%
Any Loans	63%
Federal Loans	63%
Other Loans	5%
Average grant amount	\$27,559
Average loan amount	\$7,264

Total Annual Grant Aid Awarded to all Undergraduate Students (2017-18): \$134,125,984

Total Undergraduate Students Awarded Pell Grant (2017-18): 19%

About Chapman

HAN UNICKER

Located in the city of Orange, Chapman is one of the oldest, most prestigious private universities in California and is the largest independent university in Orange County. Founded in 1861, Chapman University is recognized for its liberal arts core, distinguished faculty, innovative programs, and personalized attention to students. The mission of Chapman University is to provide a personalized education of distinction that leads to inquiring, ethical and productive lives as global citizens.

Prepared by CIRO